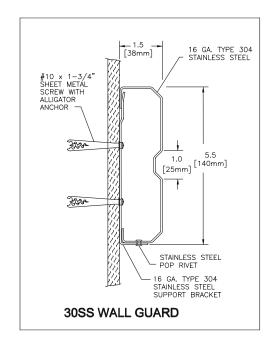
## Please read all instructions before installing wall guard.



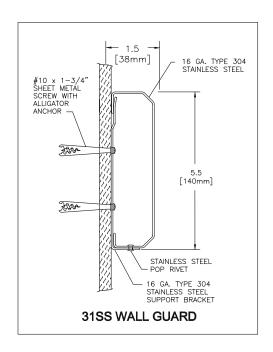
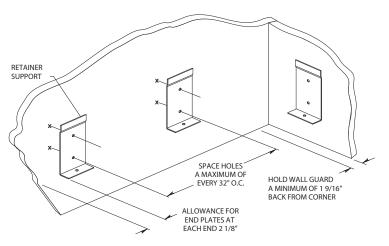


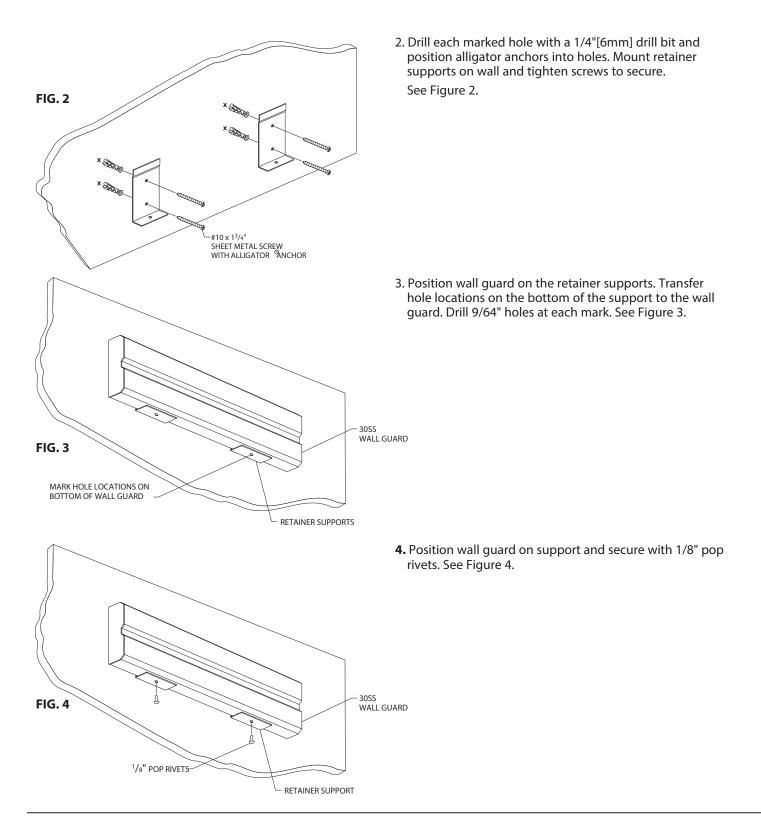
FIG. 1



 Determine height of wall guard. Deduct 3/16" and snap chalk line. Position top edge of retainer support against chalk line. Transfer mounting holes to wall.
See Figure 1.

IPC.610/REV.3





IPC® Door + Wall Protection

inpro.com • 800.222.5556 • 262.679.9010

World Headquarters S80 W18766 Apollo Drive, Muskego, WI 53150 USA

**Installation Hotline:** 866.394.6776

